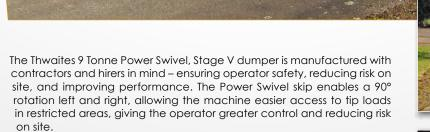
9 Tonne Power Swivel

KEY FEATURES & BENEFITS - MACH2299 AdBlue

Thwaites



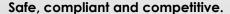
Powered by a 3.6L Deutz turbo diesel engine utilising AdBlue, you benefit from an increased peak power of 85 kW and 460 Nm of torque. Use of a DPF ensures compliance with EU stage V emission regulations. The 9 Tonne Power Swivel is also available with a Powershuttle Transmission.

Thwaites 9 Tonne machines are available in a range of further configurations to suit your needs:

> Front Tip

> Front Tip with Cab

A Spring Activated Hydraulic Release (SAHR) Handbrake, 5" screen displaying 150° around machine visibility, hi-vis steps, LED road lights and twin LED beacons are available across the 9 Tonne range.





Thwaites



Snap this QR code from your smart phone for more information



GET THE JOB DONE.

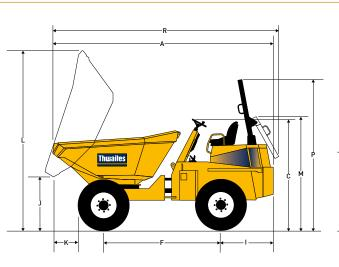


Thwaites Ltd. Learnington Spa, Warwickshire, CV32 7NQ. England Tel +44 (0) 1926 422471 www.thwaitesdumpers.co.uk



9 Tonne Power Swivel

DIMENSIONS & SPECIFICATIONS - MACH2299 AdBlue



WeightUnladen Shipping5890 kg 5766 kgCapacitiesMax safe load Heaped Struck9000 kg 4250 litres 3400 litres Water			
Heaped 4250 litres Struck 3400 litres	Weight		0
	Capacities	Heaped Struck	4250 litres 3400 litres

Engine

- Deutz TCD 3.6 L4, water-cooled, 4-cylinder, charged air cooled turbo, fuel injected diesel and after treatment Diesel Particulate filter & Selective Catalytic Reduction
- Power 85 kW/ 114 bhp at 2200 rpm
- > Torque 460 Nm (339 lbf ft).

Noise Levels

> Operator's ear 84 LpA / airborne level 101 LwA

Transmission

 Torque converter four speed forward and reverse Powershift transmission, column mounted speed and directional control lever

Speeds	Forward	Forward and Reverse		
	1	5.3 km/h (3.3 mph)		
	2	8.3 km/h (5.7 mph)		
	3	17.0 km/h (10.5 mph)		
	4	30.1 km/h (18.7 mph)		

Brakes and Axles

> Totally enclosed multiplate oil-immersed discs mounted on both axles & auto wear adjustment

> Hand operated parking brake (SAHR)

Kinglink Chassis

Thwaites

> Constructed from folded steel plate, with three point Kinglink giving articulation and oscillation for better stability, traction and safety on site

Skip

> Hydraulically operated, 8 mm steel base plate

(mm)

378

3255

5425

5097

2435

2540

1820

2440 2660

447 2002

1306

1134 1131

4000 2630 Ν

Ρ

R

Α

В

С

D

Ε

F G

н

ן ו

K L

Μ

- > Skip mouth & sides reinforced with box sections
- > Power Swivel skip enables a 180° rotation

Seating & Controls

- > Adjustable suspension seat with high-vis seat belt
- > Clear operators display unit contains all warning lamps

Service Access

- > Lockable engine cover for ground level service points
- > Rear chassis panel can be hinged back on retainers

Electrics

- > Fuse & relay are housed on a central power distribution board
- > Main harness is fully enclosed in solid conduit and incorporates the engine diagnostic port

Steering and Hydraulics

- > Hydraulic power steering
- > Return line filtration for all services
- > Hydraulic test point fitted as standard

Tank Capacities	Fuel Hydraulic AdBlue/DEF	72 litres 50 litres 10 litres	

13.4m

Turning Circle

Standard Equipment

- > Full LED road lighting incl. DRL (Daylight Running Lights)
- > Camera and dashpanel monitor
- > GPS speedometer
- > Fan guard
- > Reverse alarm

Optional Equipment

- > LED beacon
- > Road mirrors
- > Wheel nut indicator
- > Trackunit



Thwaites Ltd. Leamington Spa, Warwickshire, CV32 7NQ. England Tel +44 (0)1926 422471 www.thwaitesdumpers.co.uk



Images are representative, but specific details or equipment may vary by country. We reserve the right to change any and all specifications without prior notice. **11/2021**