



YANMAR

Vi027-6



Operating weight	2665 kg (Canopy) / 2770 kg (Cabin)
Engine	3TNV76-NBVA1
Digging force (arm)	14.4 / 12.7 kN (long arm)
Digging force (bucket)	23.1 kN

Reliability and robustness in a compact package



COMPACTNESS

Yanmar, inventor of the ViO concept, has an unmatched experience in developing Zero Tail Swing excavators. The ViO27-6 is a true Zero Tail Swing mini-excavator that allows a full rotation of the upper frame within the width of the crawlers for maximum safety.



NEW GENERATION YANMAR ENGINE

Latest generation of Yanmar TNV engines: electronically-controlled 3-cylinder engine with direct injection to improve performance, fuel consumption and emission levels.



BEST COMPONENTS

Developed in Japan with renowned components for top quality. Design and performance of the components made for long service life.



ViPPS HYDRAULIC SYSTEM

which cumulates the flow of separate pumps in order to obtain the optimal combination in terms of speed, power, smoothness and balance, to allow smooth and simultaneous performance of all the operations, even while traveling.







EASE OF MAINTENANCE

5 hoods or openings which allow easy access for components maintenance. Fast and easy daily checks or servicing.



CABIN

Upgraded operator station: increased leg room, universal design, new electronic instrumentation, improved ergonomics and significantly improved noise level.




EASY OPERATION

Control levers ideally located for exceptional movement precision. An "auto-deceleration" feature is available in standard.



HIGH PERFORMANCE

Upgrading of the powerline components (engine, hydraulic pump, control valve): no compromise between power and compactness.



UNMATCHED COMPACTNESS

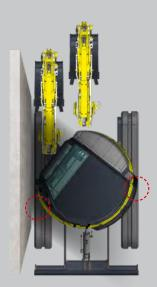
The ViO27-6 is providing Yanmar customers with true peace of mind, especially in urban environment where space is limited.

ADVANTAGES OF THE VIO DESIGN

YANMAR TRUE ZTS

Neither the counterweight, nor the front part of the upper frame extend beyond the track width. With its front part designed not to hang over, the ViO27-6 has a very small turning radius.

- + Improved safety for both the operator and the side workers: critical on the jobsites.
- + Rear blind spot reduced to a minimum: Further enhances safety for the workers around the machine.



EASY TRANSPORTATION

The transportation weight is only 2695 kg with cabin and its very compact undercarriage enables the ViO27-6 to be transported with its accessories.

NO COMPROMISE ON PERFORMANCE

The ViO27-6 offers exceptional performance for a machine in its class. Its digging depth of 2940 mm * digging forces of 23.1kN (bucket) and 14.4 kN (arm), allow it to work quickly and efficiently, even under the most severe conditions.

STABILITY

The 1500 mm width of its undercarriage, the use of a large counterweight and excellent weight distribution, offer same or even greater stability than conventional machines of equivalent weight, as well as great lifting capacities.

NEW

The additional counterweight (available in option) further enhances the stability of the machine.



COMFORT



SPACIOUS AND COMFORTABLE CABIN

Putting the operator at the center of its design initiatives, Yanmar developed the "Universal Design" concept which gives you comfort for enhanced productivity. Combined to an increased leg room, it enables to improve the comfort and safety of the operator. Operating controls and switches are ergonomically arranged for easy reach.



Flat and spacious leg room 385 mm



ALL-AROUND VISIBILITY

The ViO27-6 design provides an ergonomic environment, excellent visibility and exceptional safety. The shape of the cabin provides the operator with an optimal 360° visibility in order to improve the safety on the jobsite and to make work more efficient. The ViO27-6 is equipped with two mirrors to help the operator control the work area without moving from his seat.



COMFORTABLE SEAT

The ViO27-6 is equipped as standard with a comfortable and ergonomic suspension seat with adjustable controls, high backrest and retractable seat belt, to increase operator comfort and reduce body tension and fatigue.







NEW GENERATION ELECTRONICALLY CONTROLLED YANMAR ENGINE

With an output of 15.8 kW at 2500 rpm, Yanmar's 3TNV76-NBVA1 engine is the result of our continuous efforts to achieve technological progress in fuel consumption and emissions. An improved fuel injection system reduces emissions and noise.

 In standard, the auto-deceleration system further reduces fuel consumption.

VIPPS HYDRAULIC CIRCUIT (VIO PROGRESSIVE 3 PUMP SYSTEM)

The ViO27-6 uses a ViPPS hydraulic system. This configuration uses 1 double, variable displacement, piston pump and 2 gear pumps. The 3 main pumps totalize a maximum flow of 81,3 l/min, available for main machine operating movements. The flows of these pumps are cumulated in the Main Control Valves, according to the ViPPS system, to obtain the optimal combination in terms of speed, power, smoothness and balance.

The ViPPS system allows smooth and simultaneous performance of all operations, even while traveling, in order to have the ultimate working tool.


EASY OPERATION

PROPORTIONAL CONTROL OF THE AUXILIARY CIRCUIT

Standard equipment of the ViO27-6 includes an auxiliary hydraulic circuit which is operated via a proportional control, located on the joystick, which adapts the quantity and the direction of the oil flow. Additionally the circuit has an optional easy-to-operate potentiometer which adjusts the oil flow to the optimal requirement for each and every attachment.



1 P.T.O hold button potentiometer





SAFETY

The structure of the ViO27-6 cabin has been designed to meet the ROPS (Roll-Over Protective Structure) certification as well as the FOPS (Falling Object Protective Structure) level 1.

THE BEST BOOM AND ARM PROTECTION

ON THE MARKET

The ViO27-6 benefits from a unique and complete protection of all its boom, arm and bucket cylinders. All cylinder tubes and rods are protected by a spring type steel plate, which reduces drastically the Total Cost of Ownership of the machine.


LED LIGHTING: EFFICIENCY AND LOW CONSUMPTION

In order to work safely, efficiently and with accuracy in the darkness, the ViO27-6 is equipped in standard with 1 LED light positioned in the inner part of the boom.









DIGITAL INTERFACE

The ViO27-6 is equipped with a digital interface which informs the operator in real time about the status of his machine. Perfectly integrated into the right hand console, the 3.3" screen provides excellent visibility. The interface provides the customer with useful information through LED lamps, or indications about important elements like fuel consumption, fuel gauge, coolant temperature gauge, etc... The interface assists the customer for maintenance intervals and related intervention planning. It also works as a diagnostic tool, in case of malfunction, by sending an error code and an information icon on the display.

MAINTENANCE

EASY ACCESS

Daily maintenance has to be performed easily. There is one easy-to-open engine bonnet and the right-hand side cover is mounted on one hinge for smoother use. This gives an access to all major elements: air filter, radiator, refueling pump, battery, fuel tank, hydraulic oil tank alternator, charging, engine oil dipstick, water separator, coolant level, etc... A flat floor mat makes cleaning easier.





SMARTASSIST REMOTE

SmartAssist Remote is the new fleet management system developed by Yanmar, using the latest telematic technology, which provides optimal visibility on your equipment location and status. This compact piece of equipment, available on ViO27-6, will help you maximize your work potential. By providing realtime information, it gives you total control and lets you monitor and manage your machines remotely via a PC or Smartphone.



EQUIPMENT

[STANDARD EQUIPMENT]

PERFORMANCE

3TNV76-NBVA1 Yanmar diesel | Direct Injection | Auto-deceleration system | VIPPS Hydraulic system (ViO Progressive 3 Pump System) | Proportional 3rd hydraulic circuit line to arm end | 1 LED light integrated into the boom.

COMFORT AND EASE OF USE

LCD interface | Ergonomic suspension seat with adjusting levers | Arm rests | Foot rests | Foldable travelling pedals | Switch on blade lever for travelling speed change | Windshield with 2 fully retractable parts | Sliding double right side window | Transparent upper front part | Wiper | Windshield washer | Automatic cabin light | 1 x 12V outlet | Storage boxes | Smartphone holder & USB charging port.

SAFETY AND DURABILITY

Handrails | Safety lever | Seat belt | Evacuation hammer | Anchor points | 3 mirrors | Horn | Blade cylinder supply hose into two parts | Complete protection of the cylinders (bucket, boom, arm and blade) | Hoses protected by abrasion resistant sleeves | Lockable covers.

MISCELLANEOUS

Fuel gauge | Toolbox | Toolkit | Grease pump.

[OPTIONAL EQUIPMENT]

PERFORMANCE

Steel crawlers | Long arm (+250 mm) | Clamshell bucket circuit | Quick couplers | 2 front LED working lights (cabin and canopy) | 1 rear LED working light (cabin and canopy) | 1 LED flashing rotary fixed (cabin and canopy) | 1 rear LED work light + 1 LED flashing rotary fixed | Beacon light with magnetic base | Additional counterweight (+90 kg) | 3rd hydraulic circuit to arm end with adjustable proportional control by potentiometer | 4th hydraulic circuit to arm end with adjustable proportional control by potentiometer (Max pressure - 210 bar / Max flow - 32 l/min) | quick hitch line (150 - 165 bar (+-3).

COMFORT AND EASE OF USE

PVC suspension seat with adjustment levers | Seat Cover | Blue tooth radio | Central greasing.

SECURITY AND DURABILITY

Safety valves for lifting + overload warning | Travel alarm | Removable battery cut-off switch | SmartAssist Remote.

MISCELLANEOUS

Biodegradable oil | Documentation box.

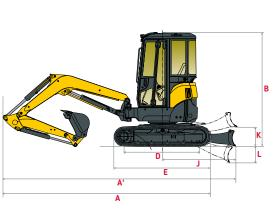
[ATTACHMENTS]

Yanmar gives you the attachment that fits your needs and matches the safety standards applicable in your country: mechanical quick coupler, hydraulic quick coupler, ditch cleaning bucket, tilting bucket, digging bucket, hydraulic breaker...



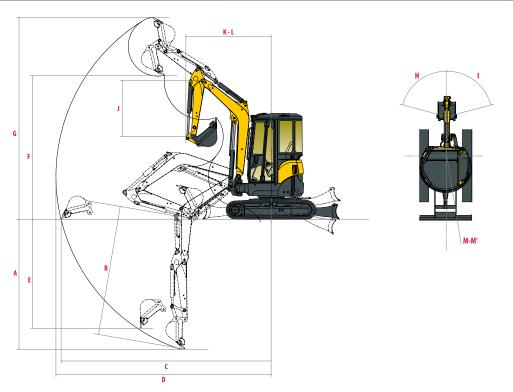
DIMENSIONS





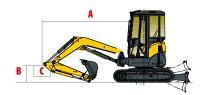


Α	Overall length	4110 / 4120 * mm	Н	Overall blade width	1500 mm
A'	Overall length with blade at the back	4490 / 4500 * mm	1	Overall blade height	290 mm
В	Overall height	2530 mm	J	Blade distance	1380 mm
С	Overall width	1500 mm	K	Max. blade height above the ground	340 mm
D	Length of track on ground	1590 mm	L	Max. blade depth	355 mm
Ε	Undercarriage length	2040 mm	М	Minimum ground clearance	320 mm
F	Lane	1250 mm	N	Ground clearance under counterweight	-
G	Track width	250 mm			



A	Max. digging depth - Blade lifted	2490 / 2740 * mm	Н	Boom swinging base to left	47°
В	Max. digging depth - Blade lowered	2690 / 2940 * mm	1	Boom swinging base to right	74°
С	Max. digging reach on ground	4340 / 4590 * mm	J	Arm lenght	1150 / 1400 * mm
D	Max. digging reach	4460 / 4700 * mm	K	Front turning radius	1950 / 1990 * mm
Ε	Max. vertical wall	1150 / 1290 * mm	L	Front turning radius with boom swing	1650 / 1680 * mm
F	Max. dumping height	2830 / 2990 * mm	М	Rear turning radius	750 mm
G	Max. cutting height	3990 / 4140 * mm	M'	Rear boom swing with additionnal counterweight	825 mm

LIFTING FORCE





Tipping load, rating over front



Tipping load, rating over side 90°

							Lon	g arm,	additio	nal co	unterv	reight							
				Ca	пору					Cabin									
	Blade on ground/Blade above ground										E	lade on	ground/	Blade ab	ove grou	ınd			
Α	Max. 3 m 2,5 m 2 m					m	Blade on ground/Blade above ground A Max 3 m 2,5 m				m	2	m						
В	(A=)		b		b	-[0	b		J	В	(A=)		b		b		b	-[0	J
3 m	3020	430/420	450*/450*	-	-	-	-	-	-	3 m	3020	440/430	450*/450*	-	-	-	-	-	-
2,5 m	3380	375/365	460*/440	435/460*	460*/460*	-	-	-	-	2,5 m	3380	385/375	460*/450	455/460*	460*/460*	-	-	-	-
2 m	3620	345/335	470*/400	405/405	460*/460*	-	-	-	-	2 m	3620	355/345	470*/410	425/425	460*/460*	-	-	-	-
1 m	3810	305/305	490*/355	335/475	600*/600*	760*/760*	760*/760*	-	-	1m	3810	315/315	490*/365	355/475	600*/600*	760*/760*	760*/760*	-	-
0 m	3650	345/305	520*/370	445/445	730*/530	565/565	950*/690	800/770	1310*/980	0 m	3650	355/315	520*/380	465/465	730*/540	595/595	950*/720	800/810	1310*/98
-1 m	3120	375/365	540*/440	435/425	700*/520	555/555	920*/660	780/780	1200*/930	-1 m	3120	385/375	540*/450	455/445	700*/540	585/585	920*/690	820/820	1200*/98
-1,5 m	2610	460/450	530*/525	-	-	565/565	760*/670	760/760	960*/930	-1,5 m	2610	470/460	530*/535	-	-	595/595	760*/700	800/800	960*/96

									Long	arm									
				Ca	пору					Cabin									
		E	Blade on	ground/	Blade ab	ove grou	ınd			Blade on ground/Blade above ground									
Α	Max. 3 m 2,5 m 2 m				m	Α		Max		3	m	2,5	m	2	m				
В	(A=)		J		J	=10	J		4	В	(A=)		J		J		J		H
3 m	3020	390/380	450*/450*	-	-	-	-	-	-	3 m	3020	400/390	450*/450*	-	-	-	-	-	-
2,5 m	3380	340/330	460*/400	390/460*	460*/460*	-	-	-	-	2,5 m	3380	350/340	460*/410	410/460*	460*/460*	-	-	-	
2 m	3620	310/300	470*/360	360/360	460*/460*	-	-	-	-	2 m	3620	320/310	470*/370	380/380	460*/460*	-	-	-	-
1 m	3810	270/270	490*/320	290/440	600*/600*	760*/760*	760*/760*	-	-	1 m	3810	280/280	490*/330	310/460	600*/600*	760*/760*	760*/760*	-	-
0 m	3650	310/270	520*/330	400/400	730*/480	510/510	950*/630	720/690	1310*/890	0 m	3650	320/280	520*/340	420/420	730*/500	540/540	950*/660	760/730	1310*/930
-1 m	3120	330/320	540*/390	390/380	700*/470	500/500	920*/600	700/700	1200*/870	-1 m	3120	340/330	540*/400	410/400	700*/490	530/530	920*/630	740/740	1200*/910
-1,5 m	2610	410/400	530*/470	-	-	510/510	760*/610	680/680	960*/840	-1,5 m	2610	420/410	530*/480	-	-	540/540	760*/640	720/720	960*/870

							Stand	ard arr	n, addit	ional	counte	rweigh	t						
				Ca	пору									Ca	abin				
	Blade on ground/Blade above ground											E	Blade on	ground/	Blade ab	ove grou	ınd		
Α	Max. 3 m 2,5 m 2 m				m	A Max 3 m 2,5 m					2	m							
В	(A=)	=10	J		b		J		b	В	(A=)		J		4		4		B
3 m	3020	525*/525	525*/525*	525*/525*	525*/525*	-	-	-	-	3 m	3020	525*/525*	525*/525*	525*/525*	525*/525*	-	-	-	-
2,5 m	3380	425/425	520*/520*	495*/495*	495*/495*	-	-	-	-	2,5 m	3380	435/420	520*/520*	495*/495*	495*/495*	-	-	-	-
2 m	3620	375/375	520*/440	525*/525*	525*/525*	550*/550*	550*/550*	-	-	2 m	3620	385/385	520*/450	525*/525*	525*/525*	550*/550*	550*/550*	-	-
1 m	3810	335/335	550*/385	485/475	670*/570	630/625	850*/760	870/870	1220*/1090	1 m	3810	345/345	550*/395	505/495	670*/590	660/655	850*/790	880/880	1220*/1130
0 m	3650	345/335	570*/400	455/445	760*/530	560/565	970*/680	790/790	1320*/960	0 m	3650	355/345	570*/410	475/465	760*/550	590/595	970*/710	800/790	1320*/1000
-1 m	3120	415/415	600*/490	445/435	660*/520	555/555	860*/670	770/770	1150*/930	-1 m	3120	425/425	600*/500	465/455	660*/540	585/585	860*/700	810/810	1150*/970
-1,5 m	2610	540/540	580*/635	-	-	575/565	650*/650*	780/780	880*/880*	-1,5 m	2610	550/550	580*/635	-	-	605/595	650*/650*	820/820	880*/890*

									Standa	rd arr	n								
				Ca	пору					Cabin									
	Blade on ground/Blade above ground										В	Blade on	ground/	Blade ab	ove grou	und			
Α	A Max. 3 m 2,5 m 2 m					A Max 3 m 2,5 m					2	m							
В	(A=)		J		4		J		J	В	(A=)		J		b		J		
3 m	3020	525*/525*	525*/525*	525*/525*	525*/525*	-	-	-	-	3 m	3020	525*/525*	525*/525*	525*/525*	525*/525*	-	-	-	-
2,5 m	3380	390/390	520*/520*	495*/495*	495*/495*	-	-	-	-	2,5 m	3380	400/400	520*/520*	495*/495*	495*/495*	-	-	-	-
2 m	3620	340/340	520*/400	525*/525*	525*/525*	550*/550*	550*/550*	-	-	2 m	3620	350/350	520*/410	525*/525*	525*/525*	550*/550*	550*/550*	-	-
1 m	3810	300/300	550*/350	440/430	670*/520	570/570	850*/700	790/790	1220*/1000	1m	3810	310/310	550*/360	460/450	670*/540	600/600	850*/730	830/830	1220*/1040
0 m	3650	310/300	570*/360	410/400	760*/480	495/510	970*/620	710/710	1320*/870	0 m	3650	320/310	570*/370	430/420	760*/500	525/540	970*/650	750/750	1320*/910
-1 m	3120	370/370	600*/400	400/390	660*/470	500/500	860*/610	690/690	1150*/840	-1 m	3120	380/380	600*/450	420/410	660*/490	530/530	860*/640	730/730	1150*/880
-1,5 m	2610	490/490	580*/580	-	-	520/510	650*/650*	700/700	880*/880*	-1,5 m	2610	500/500	580*/580	-	-	550/540	650*/650*	740/740	880*/880*



SPECIFICATIONS



[WEIGHT +/- 2% (EN STANDARDS)]

	Weight	Ground Pressure
Operating Weight (Canopy / Cabin)	2665 / 2770 kg	30 / 31 kg/cm²
Transport Weight (Canopy / Cabin)	2590 / 2695 kg	29 / 30 kg/cm²
With steel tracks	+110 kg	-
With additional counterweight	+90 kg	-

H

[ENGINE]

Туре	3TNV76-NBVA1
Fuel	Diesel
Net Power	15.2 kW / 20.7 HP at 2500 rpm
Gross Power	15.8 kW / 21.5 HP at 2500 rpm
Displacement	1.115
Maximum torque	63.4-69,1 at 1800 rpm (±100)
Cooling	Water-cooling
Starter	12 V - 1.4 kW
Battery	12 V - 45 Ah
Alternator	12 V - 40 A



[HYDRAULIC SYSTEM]

Maximum pressure	210 bars
1 double piston pump with variable flow	2 x 30 l.min ⁻¹
1 gear pump	21,3 l.min ⁻¹
1 gear pump for pilot line	11,3 l.min ⁻¹

PTO	Theoretical data									
PIU	Pressure (bar)	Flow (l.min-1)								
2 ways	0 - 210	54,2 - 1,3								
1 way	0 - 210	54,2 - 1,3								





[PERFORMANCE]

Travel speed	2,8 / 4,5 km/h
Rotation speed	10 rpm
Digging force (arm)	14.4 / 12.7 kN (with long arm)
Digging force (bucket)	23,1 kN
Gradability	25°
Noise Level (2000/14/CE&2005/88/CE)	LWAG: 93 dBA; LPAG: 80 dBA

ربكرر

[UNDERCARRIAGE]

Number of top rollers	1
Number of bottom rollers	3
Track tensioning system	Grease cylinder

[CAPACITIES]

Fuel tank	30,5
Coolant: Incl.Sub-tank Capacity (0.4)	3,8
Engine oil	3,4
Hydraulic circuit	14
Hydraulic tank	25

MAINTENANCE FREQUENCY





Yanmar Compact Equipment Europe 25, rue de la Tambourine, 52100 SAINT-DIZIER France

ycee-contact@yanmar.com